



KT100SECE9 (7YP5) U.S.A.



| | 1G7YP-110E1 | l |
|---|-------------|---|
| | | |
| 1 | | ı |

KT100SECE9
PARTS CATALOGUE
©2008 by Yamaha Motor Co., Ltd.
1st edition, September 2008
All rights reserved.
Any reprinting or unauthorized use
without the written permission of
Yamaha Motor Co., Ltd.
is expressly prohibited.

FOREWORD

This Parts Catalogue is related to the parts for the model(s) on the cover page. When you are ordering replacement parts, please refer to this Parts Catalogue and quote both part numbers and part names correctly.

 Modifications or additions which have been made after the issue of the Parts Catalogue will be announced in the Parts News.

It is advisable that you make the necessary corrections to the Parts Catalogue according to the Parts News.

2. Abbreviations

The following abbreviations are used in this Parts Catalogue.

"UR" Use specified parts number.

"UN" Use as many as needed.

"AP" Alternate Parts

"LM" Locally Made (Parts need to be ordered locally)

"F#" Frame No. (Applicable machine No.)

"O/S" Over Size

- 3. The number of components for assembly
 - Parts, which are to be supplied in an assembly, are listed with a dot (.) in front of the part name as shown below.
 - The numeral appearing to the right of each component part indicates the quantity of parts for each assembly unit.

| PART NO. | DESCRIPTION | Q'TY | REMARKS |
|--------------|--------------------------|------|---------|
| 2F5-83310-60 | FRONT FLASHER LIGHT ASSY | 2 | |
| 115-83311-60 | .BULB (6V-18W) | 1 | |

4. Applicable colours of graphics are represented in the "REMARKS" as shown below.

| PART NO. | DESCRIPTION | Q'TY | REMARKS |
|-----------------|---------------------|------|---------|
| 2N4-24110-00-X5 | FUEL TANK COMP. | 2 | MXR |
| 3J1-24240-10 | .GRAPHIC, FUEL TANK | 1 | FOR MXR |

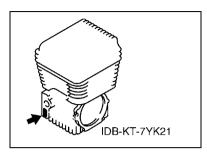
5. Note that the illustrations for reference in finding parts numbers are not to be used for assembling. When assembling, please use the applicable service manual.

6. The asterisk (*) before a reference number indicates modified items after the first edition.

FOREWORD

7. Applicable Serial No.

Engine Serial No.



8. Applicable Colour Code (The (*) mark shows Model colour.)

| Abbreviation | Colour Name | Colour Code |
|--------------|-------------|-------------|
| _ | | _ |
| | | |
| | | |
| | | |
| | | |
| | | |
| | | |
| | | |
| | | |
| | | |

9. Applicable Starting Serial No. ********Serial NO.

| Model | Model Code | Destination | Serial NO. |
|------------|------------|-------------|--------------|
| KT100SECE9 | 7YP5 | USA | 7YP5-0500101 |

CONTENTS

| CYLINDER | | 1 |
|--------------------------------|-------|---|
| CRANKSHAFT & PISTON | | 2 |
| CARBURETOR | | 4 |
| EXHAUST | | 6 |
| CRANKCASE | | 7 |
| MAGNETO | | 8 |
| | INDEX | |
| NUMERICAL INDEX | | Ç |

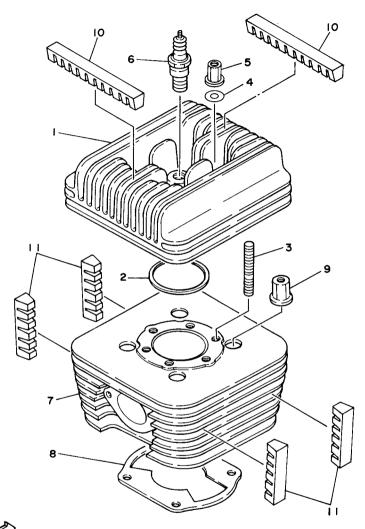




FIG. 1 CYLINDER

| FIG | i. 1 CYLINDER | 1 | | | | | |
|------------|---------------|--------------------------|----------|---|---|----|---------|
| REF NO. | DADT NO | DESCRIPTION | 7YP5 | | | | REMARKS |
| 1 | 787–11111–04 | HEAD, CYLINDER 1 | 1 | | | | |
| 2 | 7ET-11181-10 | GASKET, CYLINDER HEAD 1 | 1 | | | | |
| 3 | 95617-08640 | BOLT, STUD | 6 | | | | |
| 4 | 90201-080E2 | WASHER, PLATE | 6 | | | | |
| 5 | 90179-08N15 | NUT | 6 | | | | |
| 6 | 94702–00193 | PLUG, SPARK (NGK BR9EVX) | 1 | | | †- | |
| 7 | 7ET-11311-00 | CYLINDER 1 | 1 | | | | |
| 8 | 7YK-11351-00 | GASKET, CYLINDER | 1 | | | | |
| 9 | 90179-08N15 | NUT | 4 | | | | |
| 10 | 7YA-11161-00 | ABSORBER 1 | 2 | | | | |
| 11 | 7YA-11162-00 | ABSORBER 2 | 4 | | | †- | |
| | | | | | | | |
| | | | | | | | |
| | | | | | | | |
| | | | | | | | |
| | | | | | - | +- | |
| | | | | | | | |
| | | | | | | | |
| | | | | | | | |
| | | | | | | | |
| | | | | | | +- | |
| | | | | | | | |
| | | | | | | | |
| | | | | | | | |
| | | | | | | | |
| | | | <u> </u> | _ | | - | |
| | | | | | | | |
| | | | | | | | |
| | | | <u> </u> | | | | |

1

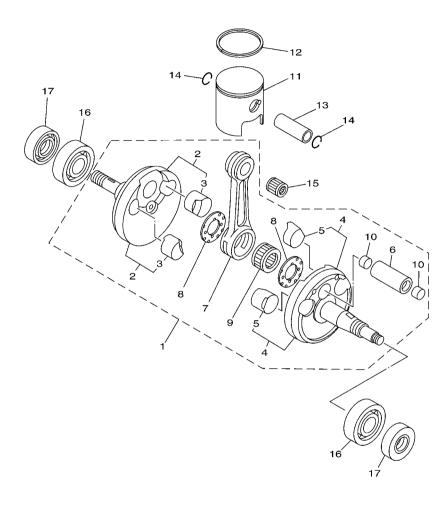




FIG. 2 CRANKSHAFT & PISTON

| REF NO. | PART NO. | DESCRIPTION | 7 P | 2 | | | REMARKS |
|------------|-----------------|--------------------------------|--------|---|---|-----|----------------|
| 1 | 7YP-11400-00 | CRANKSHAFT ASSY | | 1 | | | |
| 2 | J67-11412-00 | .CRANK 1 | | 1 | | | |
| 3 | 787–11413–00 | PLANE BEARING, BALANCE WEIGHT | | 2 | | | |
| 4 | 7YP-11422-00 | .CRANK 2 | | 1 | | | |
| 5 | 787–11413–00 | PLANE BEARING, BALANCE WEIGHT | | 2 | | | |
| 6 | 787–11681–00 | .PIN, CRANK 1 | | 1 | - | - † | |
| 7 | 7F6-11651-02 | .ROD, CONNECTING | | 1 | | | |
| 8 | 90209–20159 | .WASHER | | 2 | | | |
| 9 | 93310-420B1 | .BEARING | | 1 | | | |
| 10 | 787–15385–00 | .PLUG, BLIND | | 2 | | | |
| 11 | 787–11631–03–97 | PISTON (51.97MM STD) | | 1 | - | - † | - UR |
| | 787-11631-03-98 | PISTON (51.98MM STD) | | 1 | | | UR |
| | 787-11631-03-99 | PISTON (51.99MM STD) | | 1 | | | UR |
| | 787-11631-13-05 | PISTON (52.05MM O/S) | | 1 | | | AP |
| | 787-11631-13-10 | PISTON (52.10MM O/S) | | 1 | | | AP |
| | 787–11631–13–15 | PISTON (52.15MM O/S) | | 1 | - | - † | - - <u>A</u> P |
| | 787-11631-13-20 | PISTON (52.20MM O/S) | | 1 | | | AP |
| | 787–11635–13 | PISTON (52.25MM O/S) | | 1 | | | AP |
| | 787-11635-13-30 | PISTON (52.30MM O/S) | | 1 | | | AP |
| | 787-11635-13-35 | PISTON (52.35MM O/S) | | 1 | | | AP |
| | 787–11635–13–40 | PISTON (52.40MM O/S) | | 1 | - | - † | - -AP |
| | 787-11635-13-45 | PISTON (52.45MM O/S) | | 1 | | | AP |
| | 787–11636–13 | PISTON (52.50MM 2ND O/S) | | 1 | | | AP |
| | 787-11636-13-55 | PISTON (52.55MM O/S) | | 1 | | | AP |
| | 787-11636-13-60 | PISTON (52.60MM O/S) | | 1 | | | AP |
| 12 | 7YF-11611-00 | RING, PISTON (STD-52.00MM O/S) | | 1 | - | - † | - |
| | 7YF-11611-B0 | RING,PISTON (52.05MM O/S) | | 1 | | | AP |
| | | | | | | | |

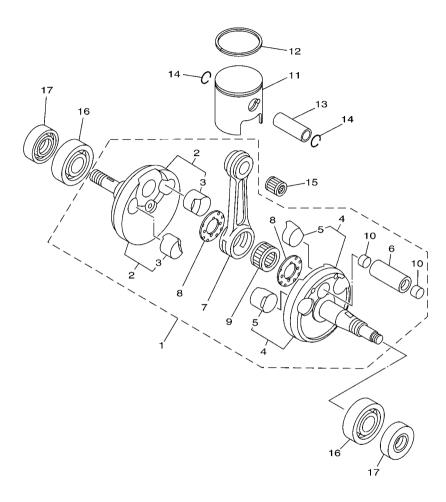




FIG. 2 CRANKSHAFT & PISTON

| riG | FIG. 2 CHANKSHAFI & PISTON | | | | | | | |
|------|----------------------------|----------------------------|------|---|---|-----|---------|--|
| REF. | PART NO. | DESCRIPTION | 7YP5 | | | | REMARKS | |
| 12 | 7YF-11611-C0 | RING, PISTON (52.10MM O/S) | 1 | | | | AP | |
| | 7YF-11611-D0 | RING, PISTON(52.15MM O/S) | 1 | | | | AP | |
| | 7YF-11611-E0 | RING, PISTON(52.20MM O/S) | 1 | | | | AP | |
| | 7YF-1161A-00 | RING, PISTON (52.25MM O/S) | 1 | | | | AP | |
| | 7YF-1161A-A0 | RING, PISTON (52.30MM O/S) | 1 | | | | AP | |
| | 7YF-1161A-B0 | RING, PISTON (52.35MM O/S) | 1 | | - | † - | AP | |
| | 7YF-1161A-C0 | RING, PISTON (52.40MM O/S) | 1 | | | | AP | |
| | 7YF-1161A-D0 | RING, PISTON (52.45MM O/S) | 1 | | | | AP | |
| | 7YF-1162A-00 | RING, PISTON (52.50MM O/S) | 1 | | | | AP | |
| | 7YF-1162A-A0 | RING, PISTON (52.55MM O/S) | 1 | | | | AP | |
| | 7YF-1162A-B0 | RING, PISTON (52.60MM O/S) | 1 | | | † - | AP | |
| 13 | 131-11633-00 | PIN, PISTON | 1 | | | | | |
| 14 | 90468-12N00 | CLIP | 2 | | | | | |
| 15 | 93310-214T1 | BEARING | 1 | | | | | |
| 16 | 93306–30445 | BEARING | 2 | | | | | |
| 17 | 93102–20N03 | OĪL SĒĀL | 2 | | | † - | | |
| | | | | | | | | |
| | | | | | | | | |
| | | | | | | | | |
| | | | | | | | | |
| | | | | | - | +- | | |
| | | | | | | | | |
| | | | | | | | | |
| | | | | | | | | |
| | | | | | | | | |
| | | | - - | - | - | +- | | |
| | | | | | | | | |
| | | | | | | | | |

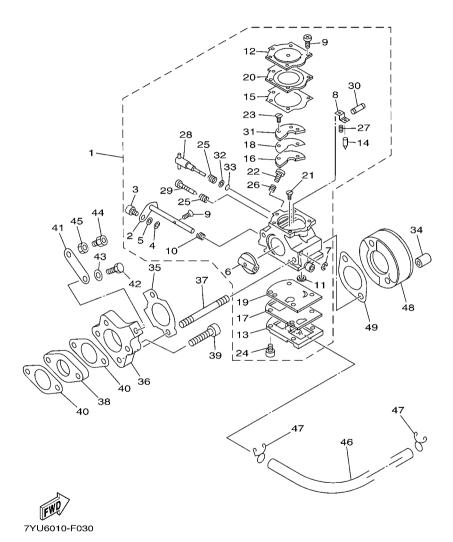


FIG. 3 CARBURETOR

| REF. NO. PART NO. DESCRIPTION № REM. 1 787-14501-00 CARBURETOR ASSY 1 1 2 738-14577-00 .SHAFT ASSY, THROTTLE 1 3 738-14568-00 .SWIVEL 1 4 738-14557-00 .RING, SPRING RETAINING 1 5 738-14597-00 .WASHER 1 7 738-1456-00 .VALVE, THROTTLE 1 8 738-1457-10 .RING, SPRING RETAINING 1 8 738-1457-00 .LEVER, METALING 1 9 7EN-14567-00 .SCREW 5 10 738-14557-00 .SPRING, THROTTLE RETURN 1 11 738-14567-00 .SCREEN, INLET 1 12 738-14518-00 .COVER, METALING DIAPHRAGM (# 2 1 13 787-14518-00 .COVER, METALING DIAPHRAGM 1 14 7EN-14538-00 .VALVE, INLET NEEDLE 1 15 738-14538-00 .GASKET, METALING DIAPHRAGM 1 16 738-1 | | 201121011 | | | |
|--|-----------------|---------------------------------|--------------------|-----------|---------|
| 2 738–14577–00 .SHAFT ASSY, THROTTLE 1 3 738–14568–00 .SWIVEL 1 4 738–14557–00 .RING, SPRING RETAINING 1 5 738–14597–00 .WASHER 1 1 6 738–14557–10 .RING, SPRING RETAINING 1 7 738–14557–10 .RING, SPRING RETAINING 1 8 738–14557–10 .RING, SPRING RETAINING 1 9 7EN–14567–00 .SCREW 5 10 738–14555–00 .SPRING, THROTTLE RETURN 1 11 738–14569–00 .SCREW 5 13 787–14518–00 .COVER, METALING DIAPHRAGM (# 2 1 1 1 1 1 1 1 1 1 1 1 1 1 1 1 1 1 1 | PART | NO. DESCRIPTION | 7YP5 | | REMARKS |
| 3 738–14568–00 .SWIVEL 4 738–14557–00 .RING, SPRING RETAINING 5 738–14597–00 .WASHER 1 1 6 738–14546–00 .VALVE, THROTTLE 7 738–14557–10 .RING, SPRING RETAINING 1 1 8 738–14547–00 .LEVER, METALING 1 1 9 7EN–14567–00 .SCREW 5 5 10 738–14555–00 .SPRING, THROTTLE RETURN 1 1 11 738–14569–00 .COVER, METALING DIAPHRAGM (# 2 1 1 1 1 1 1 1 1 1 1 1 1 1 1 1 1 1 1 | 1 787–14501–00 | CARBURETOR ASSY 1 | | | |
| 4 738–14557–00 .RING, SPRING RETAINING 1 5 738–14597–00 .WASHER 1 6 738–14546–00 .VALVE, THROTTLE 1 7 738–14557–10 .RING, SPRING RETAINING 1 8 738–14567–00 .LEVER, METALING 1 9 7EN–14567–00 .SCREW 5 10 738–14555–00 .SPRING, THROTTLE RETURN 1 11 738–14556–00 .SCREW, INLET 1 12 738–14517–00 .COVER, METALING DIAPHRAGM (# 2 1 1 1 1 1 1 1 1 1 1 1 1 1 1 1 1 1 1 | 2 738–14577–00 | .SHAFT ASSY, THROTTLE | 1 | | |
| 5 738–14597–00 .WASHER 1 6 738–14546–00 .VALVE, THROTTLE 1 7 738–14557–10 .RING, SPRING RETAINING 1 8 738–14547–00 .LEVER, METALING 1 9 7EN–14567–00 .SCREW 5 10 738–14555–00 .SPRING, THROTTLE RETURN 1 11 738–14569–00 .COVER, METALING DIAPHRAGM (# 2 1 1 1 1 1 1 1 1 1 1 1 1 1 1 1 1 1 1 | 3 738–14568–00 | .SWIVEL | 1 | | |
| 6 738–14546–00 .VALVE, THROTTLE | 4 738–14557–00 | .RING, SPRING RETAINING | 1 | | |
| 7 738–14557–10 .RING, SPRING RETAINING 1 8 738–14547–00 .LEVER, METALING 1 9 7EN–14567–00 .SCREW 5 10 738–14555–00 .SPRING, THROTTLE RETURN 1 11 738–14569–00 .SCREW 1 12 738–14517–00 .COVER, METALING DIAPHRAGM (# 2 1 1 1 1 1 1 1 1 1 1 1 1 1 1 1 1 1 1 | 5 738–14597–00 | .WASHER | 1 | | |
| 8 738–14547–00 .LEVER, METALING 1 9 7EN–14567–00 .SCREW 5 10 738–14555–00 .SPRING, THROTTLE RETURN 1 11 738–14569–00 .SCREEN, INLET 1 12 738–14517–00 .COVER, METALING DIAPHRAGM (# 2 1 1 1 1 1 1 1 1 1 1 1 1 1 1 1 1 1 1 | 6 738–14546–00 | .VALVE, THROTTLE | - 1 - | - - - | - |
| 9 7EN-14567-00 .SCREW .5 10 738-14555-00 .SPRING, THROTTLE RETURN .1 11 738-14569-00 .SCREEN, INLET .1 12 738-14517-00 .COVER, METALING DIAPHRAGM (# 2 .1 13 787-14518-00 .COVER ASSY, PUMP .1 14 7EN-14538-00 .VALVE, INLET NEEDLE .1 15 738-14536-00 .GASKET, METALING DIAPHGRAGM .1 16 738-14537-00 .GASKET, CIRCUIT .1 17 738-14553-00 .GASKET, CIRCUIT .1 18 738-14552-00 .DIAPHGRAGM, CIRCUITCHECK VALVE .1 19 738-14551-00 .DIAPHGRAGM, PUMP .1 20 738-14545-00 .DIAPHGRAGM ASSY, METALING .1 21 738-14592-00 .SCREW, METALING LEVER PIN .1 22 738-14529-00 .SCREW, IDLE ADJUST .1 23 738-14528-00 .SCREW, CIRCUIT PLATE .2 24 738-14531-00 .SPRING, NEEDLE ADJUST .2 26 738-14531-00 .SPRING, NEEDLE ADJUST .2 26 738-14533-00 .SPRING, NEEDLE ADJUST .2 27 738-14533-00 .SPRING, NEEDLE ADJUST .2 28 738-14533-00 .SPRING, NEEDLE ADJUST .2 | 7 738–14557–10 | .RING, SPRING RETAINING | 1 | | |
| 10 738–14555–00 .SPRING, THROTTLE RETURN 1 11 738–14569–00 .SCREEN, INLET 1 12 738–14517–00 .COVER, METALING DIAPHRAGM (# 2 1 13 787–14518–00 .COVER ASSY, PUMP 1 14 7EN–14538–00 .VALVE, INLET NEEDLE 1 15 738–14536–00 .GASKET, METALING DIAPHGRAGM 1 16 738–14537–00 .GASKET, CIRCUIT 1 17 738–14553–00 .DIAPHGRAGM, CIRCUITCHECK VALVE 1 18 738–14552–00 .DIAPHGRAGM, PUMP 1 19 738–14551–00 .DIAPHGRAGM, PUMP 1 20 738–14545–00 .DIAPHGRAGM ASSY, METALING 1 21 738–14592–00 .SCREW, METALING LEVER PIN 1 22 738–14523–00 .SCREW, IDLE ADJUST 1 23 738–14528–00 .SCREW, CIRCUIT PLATE 2 24 738–14533–00 .SCREW, PUMPCOVER 4 25 738–14533–00 .SPRING, NEEDLE ADJUST 2 26 738–14533–00 .SPRING, NEEDLE ADJUST 2 26 738–14533–00 .SPRING, NEEDLE ADJUST 2 | 8 738–14547–00 | .LEVER, METALING | 1 | | |
| 11 738–14569–00 | 9 7EN-14567-0 | .SCREW | 5 | | |
| 12 738–14517–00 .COVER, METALING DIAPHRAGM (# 2 1 1 1 1 787–14518–00 .COVER ASSY, PUMP 1 1 1 1 1 1 1 1 1 1 1 1 1 1 1 1 1 1 1 | 10 738-14555-00 | .SPRING, THROTTLE RETURN | 1 | | |
| 13 787–14518–00 .COVER ASSY, PUMP 1 14 7EN–14538–00 .VALVE, INLET NEEDLE 1 15 738–14536–00 .GASKET, METALING DIAPHGRAGM 1 16 738–14537–00 .GASKET, CIRCUIT 1 17 738–14553–00 .GASKET, PUMP 1 18 738–14552–00 .DIAPHGRAGM, CIRCUITCHECK VALVE 1 19 738–14551–00 .DIAPHGRAGM, PUMP 1 20 738–14545–00 .DIAPHRAGM ASSY, METALING 1 21 738–14592–00 .SCREW, METALING LEVER PIN 1 22 738–14523–00 .SCREW, IDLE ADJUST 1 23 738–14529–00 .SCREW, CIRCUIT PLATE 2 24 738–14531–00 .SCREW, PUMPCOVER 4 25 738–14531–00 .SPRING, NEEDLE ADJUST 2 26 738–14533–00 .SPRING, IDLE ADJUST 1 | 11 738–14569–00 | .SCREEN, INLET | | - - - | - |
| 14 7EN-14538-00 .VALVE, INLET NEEDLE 1 15 738-14536-00 .GASKET, METALING DIAPHGRAGM 1 16 738-14537-00 .GASKET, CIRCUIT 1 17 738-14553-00 .GASKET, PUMP 1 18 738-14552-00 .DIAPHGRAGM, CIRCUITCHECK VALVE 1 19 738-14551-00 .DIAPHGRAGM, PUMP 1 20 738-14545-00 .DIAPHRAGM ASSY, METALING 1 21 738-14592-00 .SCREW, METALING LEVER PIN 1 22 738-14523-00 .SCREW, IDLE ADJUST 1 23 738-14529-00 .SCREW, CIRCUIT PLATE 2 24 738-14528-00 .SCREW, PUMPCOVER 4 25 738-14531-00 .SPRING, NEEDLE ADJUST 2 26 738-14533-00 .SPRING, IDLE ADJUST 1 | 12 738-14517-00 | .COVER, METALING DIAPHRAGM (# 2 | 1 | | |
| 15 738–14536–00 .GASKET, METALING DIAPHGRAGM 1 16 738–14537–00 .GASKET, CIRCUIT 1 17 738–14553–00 .GASKET, PUMP 1 18 738–14552–00 .DIAPHGRAGM, CIRCUITCHECK VALVE 1 19 738–14551–00 .DIAPHGRAGM, PUMP 1 20 738–14545–00 .DIAPHRAGM ASSY, METALING 1 21 738–14592–00 .SCREW, METALING LEVER PIN 1 22 738–14523–00 .SCREW, IDLE ADJUST 1 23 738–14529–00 .SCREW, CIRCUIT PLATE 2 24 738–14528–00 .SCREW, PUMPCOVER 4 25 738–14531–00 .SPRING, NEEDLE ADJUST 2 26 738–14533–00 .SPRING, IDLE ADJUST 1 | 13 787-14518-00 | .COVER ASSY, PUMP | 1 | | |
| 16 738–14537–00 | 14 7EN-14538-0 | .VALVE, INLET NEEDLE | 1 | | |
| 17 738–14553–00 .GASKET, PUMP | 15 738-14536-00 | .GASKET, METALING DIAPHGRAGM | 1 | | |
| 18 738–14552–00 .DIAPHGRAGM,CIRCUITCHECK VALVE 1 19 738–14551–00 .DIAPHGRAGM, PUMP 1 20 738–14545–00 .DIAPHRAGM ASSY, METALING 1 21 738–14592–00 .SCREW, METALING LEVER PIN 1 22 738–14523–00 .SCREW, IDLE ADJUST 1 23 738–14529–00 .SCREW, CIRCUIT PLATE 2 24 738–14528–00 .SCREW, PUMPCOVER 4 25 738–14531–00 .SPRING, NEEDLE ADJUST 2 26 738–14533–00 .SPRING, IDLE ADJUST 1 | 16 738–14537–00 | | | - - - | - |
| 19 738–14551–00 .DIAPHGRAGM, PUMP | 17 738–14553–00 | .GASKET, PUMP | 1 | | |
| 20 738–14545–00 .DIAPHRAGM ASSY, METALING | 18 738–14552–00 | .DIAPHGRAGM,CIRCUITCHECK VALVE | 1 | | |
| 21 738–14592–00 SCREW, METALING LEVER PIN 1 22 738–14523–00 SCREW, IDLE ADJUST 1 23 738–14529–00 SCREW, CIRCUIT PLATE 2 24 738–14528–00 SCREW, PUMPCOVER 4 25 738–14531–00 SPRING, NEEDLE ADJUST 2 26 738–14533–00 SPRING, IDLE ADJUST 1 | 19 738–14551–00 | .DIAPHGRAGM, PUMP | 1 | | |
| 22 738–14523–00 .SCREW, IDLE ADJUST 1 23 738–14529–00 .SCREW, CIRCUIT PLATE 2 24 738–14528–00 .SCREW, PUMPCOVER 4 25 738–14531–00 .SPRING, NEEDLE ADJUST 2 26 738–14533–00 .SPRING, IDLE ADJUST 1 | 20 738–14545–00 | .DIAPHRAGM ASSY, METALING | 1 | | |
| 23 738–14529–00 .SCREW, CIRCUIT PLATE 2 24 738–14528–00 .SCREW, PUMPCOVER 4 25 738–14531–00 .SPRING, NEEDLE ADJUST 2 26 738–14533–00 .SPRING, IDLE ADJUST 1 | 21 738–14592–00 | .SCREW, METALING LEVER PIN | | - - - | - |
| 24 738–14528–00 .SCREW, PUMPCOVER 4 25 738–14531–00 .SPRING, NEEDLE ADJUST 2 26 738–14533–00 .SPRING, IDLE ADJUST 1 | 22 738–14523–00 | .SCREW, IDLE ADJUST | 1 | | |
| 25 738–14531–00 .SPRING, NEEDLE ADJUST 2 2 2 2 6 738–14533–00 .SPRING, IDLE ADJUST 1 | 23 738–14529–00 | .SCREW, CIRCUIT PLATE | 2 | | |
| 26 738–14533–00 | 24 738–14528–00 | .SCREW, PUMPCOVER | 4 | | |
| | 25 738–14531–00 | .SPRING, NEEDLE ADJUST | 2 | | |
| 27 738–14556–00 .SPRING, METERING LEVER(24G) 1 | 26 738–14533–00 | .SPRING, IDLE ADJUST | - ₁ - | - - - | - |
| | 27 738–14556–00 | .SPRING, METERING LEVER(24G) | 1 | | |
| | | | | | |

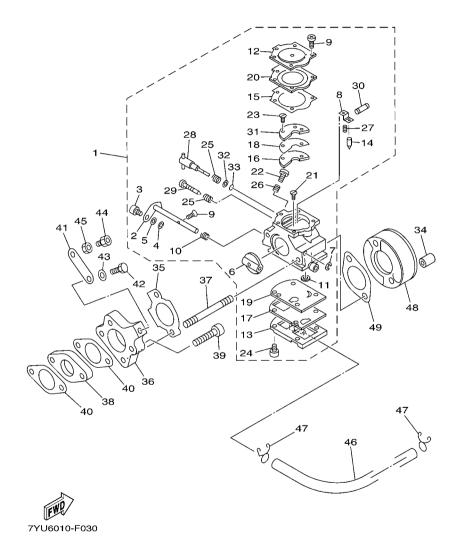


FIG. 3 CARBURETOR

| REF NO. | PART NO. | DESCRIPTION | 7YP5 | | REMARKS |
|----------------|--------------|------------------------------|------|---------|--------------|
| 27 | 738–14556–10 | .SPRING, METERING LEVER(18G) | 1 | | AP |
| | 738–14556–20 | .SPRING, METERING LEVER(30G) | 1 | | AP |
| | 738–14556–30 | .SPRING, METERING LEVER(43G) | 1 | | AP |
| 28 | 787–14521–00 | .NEEDLE ASSY, HIGH SPEED | 1 | | |
| 29 | 738–14522–00 | .NEEDLE, IDLE | 1 | | |
| 30 | 738–14548–00 | .PIN, METALING LEVER | 1 | - - - | |
| 31 | 787–14527–00 | .PLATE ASSY, CIRCUIT | 1 | | |
| 32 | 787–14596–00 | .WASHER, PACKIN | 1 | | |
| 33 | 787–14561–00 | .O-RING | 1 | | |
| 34 | 90179-06N16 | NUT | 2 | | |
| 35 | 7YT-13563-00 | GASKET | | - - - | - |
| 36 | 7YA-13585-00 | MANIFOLD | 1 | | |
| 37 | 90116-06N21 | BOLT, STUD | 2 | | |
| 38 | 787–13586–00 | JOINT, CARBURETOR 1 | 1 | | |
| 39 | 91317–06030 | BOLT | 2 | | |
| 4 0 | 7YK-13566-00 | GĀSKĒT | 2 | - - - | - |
| 41 | 787–14291–00 | BRACKET 1 | 1 | | |
| 42 | 97007–06014 | BOLT | 1 | | |
| 43 | 92907-06600 | WASHER, PLATE | 1 | | |
| 44 | 90123-06002 | BOLT | 1 | | |
| <u>-</u> 45 | 95307–06700 | NUT | 1 | - - - | - |
| 46 | 90446-09118 | HOSE | 1 | | |
| 47 | 90467-08003 | CLIP | 2 | | |
| 48 | 7YF-14453-03 | JOINT, AIR CLEANER 1 | 1 | | |
| | 7YA-13556-00 | GASKET, MANIFOLD | 1 | | |

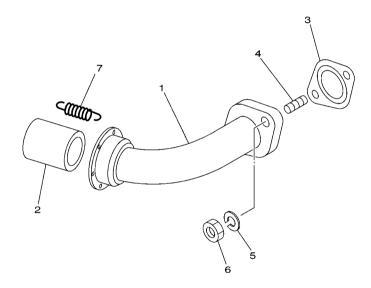




FIG. 4 EXHAUST

| FIG | . 4 EXHAUS | 1 | | | | |
|------------------|--------------|----------------------|-------|------|-------|----------|
| REF NO. | | DESCRIPTION | 7YP5 | | | REMARKS |
| 1 | 7YU-14610-00 | EXHAUST PIPE ASSY 1 | 1 | | | |
| 2 | 7L0-14625-00 | JOINT, EXHAUST 2 | 1 | | | |
| 3 | 7YA-14613-00 | GASKET, EXHAUST PIPE | 1 | | | |
| 4 | 95607-08325 | BOLT, STUD | 2 | | | |
| 5 | 92907-08100 | WASHER, SPRING | 2 | | | |
| - - 6 | 95307–08600 | NUT | 2 | - - | - + - | - |
| 7 | 90506-14N01 | SPRING, TENSION | 3 | | | |
| | | | | | | |
| | | | | | | |
| | | | | | | |
| | | | | | | |
| | | | | | | |
| | | | | | | |
| | | | | | | |
| | | | | | | |
| | | | | | | |
| | | | | | - + - | - |
| | | | | | | |
| | | | | | | |
| | | | | | | |
| | | | | | | |
| | | | | | _ | |
| | | | | | | |
| | | | | | | |
| | | | | | | |
| | | | | | | |
| | | | | | | |
| | | | | - - | - | - |
| | | | | | | |
| | | | | | | |
| | | | | | | <u> </u> |

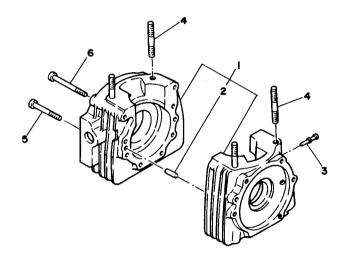




FIG. 5 CRANKCASE

| FIG. 5 CHAINCAGE | | | | | | | | | |
|-------------------|----------------|------|--|---------|--|--|--|--|--|
| REF. NO. PART NO. | DESCRIPTION | 7YP5 | | REMARKS | | | | | |
| 1 7ET-15100-02 | CRANKCASE ASSY | 1 | | | | | | | |
| 2 93606–20044 | .PIN, DOWEL | 2 | | | | | | | |
| 3 7YA-13552-00 | NOZZLE | 1 | | | | | | | |
| 4 95617–08645 | BOLT, STUD | 4 | | | | | | | |
| 5 91317–06045 | BOLT | 6 | | | | | | | |
| 6 91317–06060 | | | | | | | | | |
| | | | | | | | | | |
| | | | | | | | | | |
| | | | | | | | | | |
| | | | | | | | | | |
| | | | | | | | | | |
| | | | | | | | | | |
| | | | | | | | | | |
| | | | | | | | | | |
| | | | | | | | | | |
| | | | | | | | | | |
| | | | | | | | | | |
| | | | | | | | | | |
| | | | | | | | | | |
| | | | | | | | | | |
| | | | | | | | | | |
| | | | | | | | | | |
| | | | | | | | | | |
| | | | | | | | | | |
| | | | | | | | | | |
| | | | | | | | | | |
| | | | | | | | | | |
| | | | | | | | | | |
| | | | | | | | | | |
| | | | | | | | | | |
| | | | | | | | | | |
| | | | | | | | | | |
| | | | | | | | | | |

7

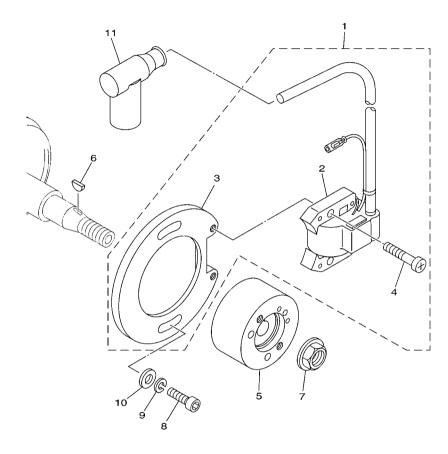




FIG. 6 MAGNETO

| FIG | . 6 MAGNET | U | | | | | |
|-----------------------------|------------------|------------------|------|---|-----|--------------|-------------------|
| REF NO. | | DESCRIPTION | 7YP5 | | | | REMARKS |
| 1 | 7ET-85510-01 | STATOR ASSY | 1 | | | | |
| 2 | 7ET-85520-01 | .COIL, CHARGE | 1 | | | | |
| 3 | 7ET-85525-00 | .PLATE | 1 | | | | |
| 4 | 98507-05020 | .SCREW, PAN HEAD | 2 | | | | |
| 5 | 7YT-85650-20 | ROTOR ASSY | 1 | | | | |
| - - 6 | 90280-03N00 | KEY, WOODRUFF | 1 | | - | | |
| 7 | 90179–12659 | NUT | 1 | | | | |
| 8 | 91317–06018 | BOLT | 2 | | | | |
| 9 | 92907-06100 | WASHER, SPRING | 2 | | | | |
| 10 | 90201-06674 | WASHER, PLATE | 2 | | | | |
| 11 | 7YK–82370–00 | PLUG CAP ASSY | 1 | - | - - | + - - | |
| | | | | | | | |
| | | | | | | | |
| | | | | | | | |
| | | | | | | | |
| | | | | | | | |
| | | | | | | | |
| | | | | | | | |
| | | | | | | | |
| | | | | | | | |
| | | | | | | | |
| | | | - | | - - | | |
| | | | | | | | |
| | | | | | | | |
| | | | | | | | |
| | | | | | | | |
| | | | | _ | - - | | . – – – – – – – . |
| | | | | | | | |
| | | | | | | | |
| | | | | | | | |

NUMERICAL INDEX

| PART NO. | REF. NO. | PART NO. | REF. NO. | PART NO. | REF. NO. | PART NO. | REF. NO. | PART NO. | REF. NO. | PART NO. | REF. NO. |
|-----------------|-------------|------------------------------|-------------|-------------|-------------|----------|-------------|----------|-------------|----------|-------------|
| 787–11111–04 | 1 – 1 | 787–14291–00 | 3 - 41 | 90116-06N21 | 3 - 37 | | | | | | |
| 7YA-11161-00 | 1 - 10 | 7YF-14453-03 | 3 - 48 | 90123-06002 | 3 - 44 | | | | | | |
| 7YA-11162-00 | 1 - 11 | 787-14501-00 | 3 – 1 | 90179-06N16 | 3 - 34 | | | | | | |
| 7ET-11181-10 | 1 – 2 | 738-14517-00 | 3 - 12 | 90179-08N15 | 1 – 5 | | | | | | |
| 7ET-11311-00 | 1 – 7 | 787-14518-00 | 3 - 13 | | 1 – 9 | | | | | | |
| 7YK-11351-00 | 1 – 8 | 787-14521-00 | 3 - 28 | 90179-12659 | 6 - 7 | | | | | | |
| 7YP-11400-00 | 2 - 1 | 738-14522-00 | 3 - 29 | 90201-06674 | 6 - 10 | | | | | | |
| J67-11412-00 | 2 - 2 | 738-14523-00 | 3 - 22 | 90201-080E2 | 1 – 4 | | | | | | |
| 787-11413-00 | 2 - 3 | 787-14527-00 | 3 - 31 | 90209-20159 | 2 - 8 | | | | | | |
| | 2 - 5 | 738-14528-00 | 3 - 24 | 90280-03N00 | 6 - 6 | | | | | | |
| 7YP-11422-00 | 2 - 4 | 738-14529-00 | 3 - 23 | 90446-09118 | 3 - 46 | | | | | | |
| 7YF-11611-00 | 2 - 12 | 738-14531-00 | 3 - 25 | 90467-08003 | 3 - 47 | | | | | | |
| 7YF-11611-B0 | 2 - 12 | 738–14533–00 | 3 – 26 | 90468-12N00 | 2 - 14 | | | | | | |
| 7YF-11611-C0 | 2 - 12 | 738–14536–00 | 3 - 15 | 90506-14N01 | 4 - 7 | | | | | | |
| 7YF-11611-D0 | 2 - 12 | 738–14537–00 | 3 - 16 | 91317-06018 | 6 - 8 | | | | | | |
| 7YF-11611-E0 | 2 - 12 | 7EN-14538-00 | 3 - 14 | 91317–06030 | 3 – 39 | | | | | | |
| 7YF-1161A-00 | 2 - 12 | 738–14545–00 | 3 - 20 | 91317–06045 | 5 – 5 | | | | | | |
| 7YF-1161A-A0 | 2 - 12 | 738–14546–00 | 3 - 6 | 91317–06060 | 5 – 6 | | | | | | |
| 7YF-1161A-B0 | 2 - 12 | 738–14547–00 | 3 - 8 | 92907–06100 | 6 - 9 | | | | | | |
| 7YF-1161A-C0 | 2 - 12 | 738–14548–00 | 3 - 30 | 92907-06600 | 3 - 43 | | | | | | |
| 7YF-1161A-D0 | 2 - 12 | 738–14551–00 | 3 – 19 | 92907-08100 | 4 - 5 | | | | | | |
| 7YF-1162A-00 | 2 - 12 | 738–14552–00 | 3 – 18 | 93102–20N03 | 2 - 17 | | | | | | |
| 7YF-1162A-A0 | 2 - 12 | 738–14553–00 | 3 - 17 | 93306-30445 | 2 – 16 | | | | | | |
| 7YF-1162A-B0 | 2 - 12 | 738–14555–00 | 3 - 10 | 93310-214T1 | 2 - 15 | | | | | | |
| 787–11631–03–97 | 2 - 11 | 738–14556–00 | 3 - 27 | 93310-420B1 | 2 - 9 | | | | | | |
| 787–11631–03–98 | 2 - 11 | 738–14556–10 | 3 - 27 | 93606–20044 | 5 - 2 | | | | | | |
| 787–11631–03–99 | 2 – 11 | 738–14556–20 | 3 - 27 | 94702-00193 | 1 - 6 | | | | | | |
| 787–11631–13–05 | 2 - 11 | 738–14556–30 | 3 - 27 | 95307-06700 | 3 – 45 | | | | | | |
| 787–11631–13–10 | 2 – 11 | 738–14557–00 | 3 - 4 | 95307-08600 | 4 - 6 | | | | | | |
| 787–11631–13–15 | 2 – 11 | 738–14557–10 | 3 - 7 | 95607-08325 | 4 – 4 | | | | | | |
| 787–11631–13–20 | 2 – 11 | 787–14561–00 | 3 – 33 | 95617-08640 | 1 - 3 | | | | | | |
| 131–11633–00 | 2 - 13 | 7EN-14567-00 | 3 - 9 | 95617-08645 | 5 – 4 | | | | | | |
| 787–11635–13 | 2 - 11 | 738–14568–00 | 3 - 3 | 97007–06014 | 3 – 42 | | | | | | |
| 787–11635–13–30 | 2 – 11 | 738–14569–00 | 3 – 11 | 98507-05020 | 6 - 4 | | | | | | |
| 787–11635–13–35 | 2 – 11 | 738–14577–00 | 3 - 2 | 00007 00020 | • | | | | | | |
| 787–11635–13–40 | 2 – 11 | 738–14592–00 | 3 – 21 | | | | | | | | |
| 787–11635–13–45 | 2 – 11 | 787–14596–00 | 3 - 32 | | | | | | | | |
| 787–11636–13 | 2 - 11 | 738–14597–00 | 3 - 5 | | | | | | | | |
| 787–11636–13–55 | 2 – 11 | 7YU-14610-00 | 4 – 1 | | | | | | | | |
| 787–11636–13–60 | 2 – 11 | 7YA-14613-00 | 4 - 3 | | | | | | | | |
| 7F6-11651-02 | 2 - 7 | 7L0-14625-00 | 4 - 2 | | | | | | | | |
| 787–11681–00 | 2 - 6 | 7ET-15100-02 | 5 - 1 | | | | | | | | |
| 7YA-13552-00 | 5 - 3 | 787–15385–00 | 2 – 10 | | | | | | | | |
| 7YA-13556-00 | 3 – 49 | 7YK-82370-00 | 6 - 11 | | | | | | | | |
| 7YT-13563-00 | 3 - 49 | 7FT-85510-01 | 6 - 1 | | | | | | | | |
| 7YK-13566-00 | 3 - 33 | 7ET-85510-01 7ET-85520-01 | 6 - 2 | | | | | | | | |
| 7YA-13585-00 | 3 - 40 | 7ET-85525-00 | 6 - 3 | | | | | | | | |
| 787–13586–00 | 3 – 38 | 7YT-85650-20 | 6 - 5 | | | | | | | | |